

NBN Co First Quarter Results FY2019

19 November 2018

This document is provided for information classification has a inquiries as to the currency ac s only. The contents, including any views expressed by NBN Co are indicative only and subject to change. This document is subject to the information classification set out on each page. If no comment must be treated as 'nbn-Confidential; Commercial' and must not be disclosed other than with the consent of NBN Co. The recipient (including third parties) must make and rely on their own eness of the information contained herein and must not use this document other than with the consent of NBN Co.

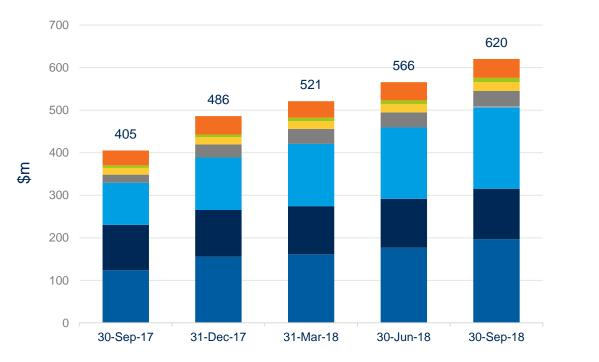
© 2018 NBN Co Limited. 'n

Muster', 'gen nbn' and the Aurora device are trade marks of NBN Co Limited | ABN 86 136 533 741.

Headline results – Q1 FY2019



Total revenue



	3 months to	
 \$m	30-Sep-17	30-Sep-18
Other	35	44
Satellite	6	10
Fixed Wireless	16	21
HFC	19	36
FTTC	-	2
FTTN	99	191
FTTP	106	119
CVC/NNI	124	197
Total	405	620

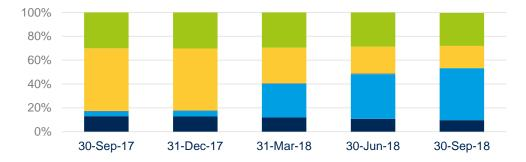
Active premises



Quantitative	As at			
Cumulative active premises	30-Sep-17	30-Jun-18	30-Sep-18	
Satellite	79,412	90,327	92,595	
Fixed Wireless	200,008	240,084	254,400	
HFC	288,846	414,703	438,334	
FTTC	-	3,977	39,146	
FTTN	1,274,996	2,072,451	2,305,479	
FTTP	1,120,290	1,214,328	1,244,735	
Total	2,963,552	4,035,870	4,374,689	
ARPU	\$43	\$44	\$44	

Wholesale speed tiers

Fixed Line wholesale speed tiers



Fixed Wireless wholesale speed tiers



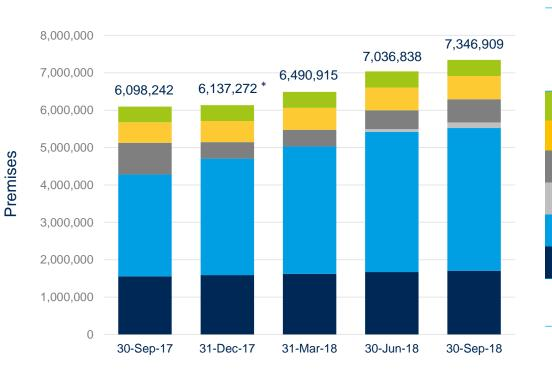
As at	30-Sep-17	30-Jun-18	30-Sep-18
Fixed Line speed tiers (Mbps)			
12/1	30%	29%	27%
25/5	52%	22%	19%
25/10	1%	1%	0%
50/20	4%	37%	44%
100/40	13%	11%	10%
Total	100%	100%	100%

riked Wileless speed liers (Wibps)				
12/1	17%	17%	16%	
25/5	76%	74%	73%	
50/20	7%	9%	11%	
Total	100%	100%	100%	

Sky Muster [™] Satellite Service speed tiers (Mbps)				
	12/1	34%	32%	32%
	25/5	66%	68%	68%
	Total	100%	100%	100%

Total nbn [™] network speed tiers (Mbps)				
Below 50/20	84%	55%	50%	
50/20 or above	16%	45%	50%	
Total	100%	100%	100%	

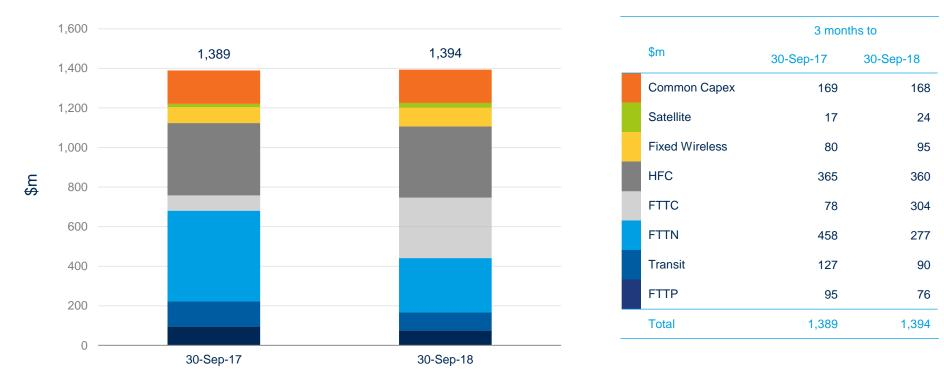
Premises ready to connect



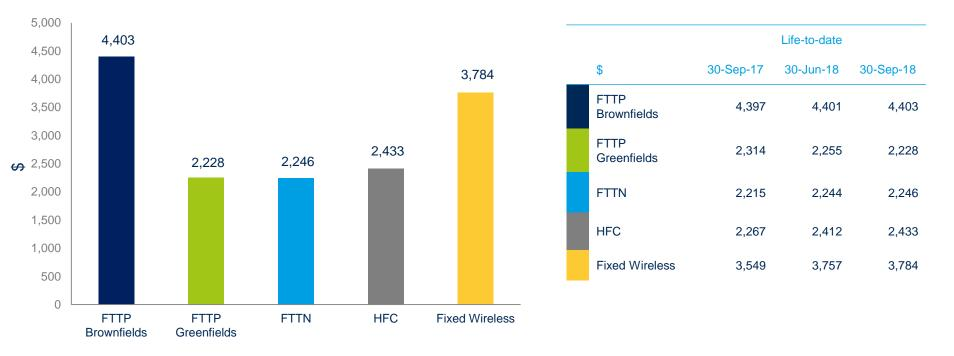
Cumulative	As at			
premises ready to connect	30-Sep-17	30-Jun-18	30-Sep-18	
Satellite	421,028	430,449	433,917	
Fixed Wireless	545,588	609,913	618,253	
HFC	847,679	498,333	621,268	
FTTC	-	75,387	148,822	
FTTN	2,730,154	3,753,616	3,820,887	
FTTP	1,553,793	1,669,140	1,703,762	
Total	6,098,242	7,036,838	7,346,909	

* On 27 November 2017, NBN Co paused all activations over its HFC access network to perform advanced network testing and remediation before declaring the HFC network ready to connect. This resulted in approximately 700,000 premises being rolled back from their ready to connect status during the quarter ended 31 December 2017.

Capital expenditure



Cost per Premises



Operating expenses



Financial summary

	For the		
\$m	30-Sep-17	30-Sep-18	Movement (%)
Total revenue	405	620	53%
Operating expenses	(502)	(546)	9%
EBITDA before subscriber costs	(97)	74	176%
Subscriber costs	(681)	(344)	(50%)
EBITDA	(778)	(270)	65%
Depreciation and amortisation expense	(486)	(610)	25%
Other income	4	5	36%
EBIT	(1,260)	(875)	31%

	As at		
\$m	30-Jun-18	30-Sep-18	Movement (%)
Total assets	28,203	29,204	4%
Contributed equity	29,500	29,500	0%
Borrowings	5,531	7,319	32%

Customer experience improvements

Monthly Progress Report - October YoY

	N	Year on Year Performance
	Oct 2017	Oct 2018
Ready to connect	6.4m	7.5m
Connected homes and businesses	3.1m	4.5m
Installed right the first time	85%	93%
Meeting agreed installation times	91%	97%
Average network bandwidth congestion	5 hours & 9 minutes	34 minutes
Fixed Line network congestion	0.143 %	0.008%
Uptake to higher wholesale plans	16% on 50Mbps and above	53% on 50Mbps and above
Network availability	99.9%	100.0%
Meeting agreed fault restoration times	80%	92%
Faults per 100 connected homes and businesses	1.0	0.9

This presentation contains some information extracted from the unaudited Consolidated Financial Report of NBN Co Limited (NBN Co) for the period ended 30 September 2018. The unaudited Consolidated Financial Report consists of the unaudited Statement of profit or loss and other comprehensive income, unaudited Statement of financial position, unaudited Statement of changes in equity, unaudited Statement of cash flows, comprising nbn co limited, nbn tasmania Itd and nbn co spectrum pty Itd. While every effort is made to provide accurate and complete information in this presentation, no representation or warranty is made as to the accuracy or completeness or reliability of that information.

All amounts are in Australian Dollars unless otherwise stated.

This presentation may contain forward looking statements that are based on NBN Co's best considered professional assessment of present economic and operating conditions, present Australian Government policy and a number of assumptions regarding future events and actions which, at the date of this presentation, are expected to take place. Such forward looking statements are not guarantees of future performance and involve known and unknown risks, uncertainties, assumptions and other important factors, many of which are beyond NBN Co's control.

While such forward looking statements are based on NBN Co's best considered professional assessment, NBN Co's officers do not give any assurance to any third party that the results, performance or achievements expressed or implied by such forward looking statements will actually occur and such statements should not be relied on or considered to be a representation of what will happen by any third party.

Other than as required by NBN Co's reporting obligations to the Commonwealth, NBN Co and its officers have no obligation to update these forward looking statements based on circumstances, developments or events occurring after the date of this presentation.



This document is provided for information purposes only. The contents, including any views expressed by NBN Co are indicative only and subject to change. This document is subject to the information classification has been included, this document must be treated as 'nbn-Confidential'. Commercial' and must not be disclosed other than with the consent of NBN Co. The recipient (including third parties) must make and rely on their own inquiries as to the currency, accuracy and completeness of the information contained herein and must not use this document other than with the consent of NBN Co.

© 2018 NBN Co Limited. 'nbn', 'bring it on', 'Sky Muster', 'gen nbn' and the Aurora device are trade marks of NBN Co Limited | ABN 86 136 533 741