# **Bringing broadband to life**

National Broadband Network National Broadband Network

# **NBN Co** First Quarter Results

This document sets out NBN Co's proposals in respect of certain aspects of the National Broadband Network. The contents of this document represent NBN Co's current position on the subject matter of this document. The contents of this document should not be relied upon by our stakeholders (or any other persons) as representing NBN Co's final position on the subject matter of this document, except where stated otherwise. NBN Co's position on the subject matter of this document may also be impacted by legislative and regulatory developments in respect of the National Broadband Network. All prices shown in this document are exclusive of GST.





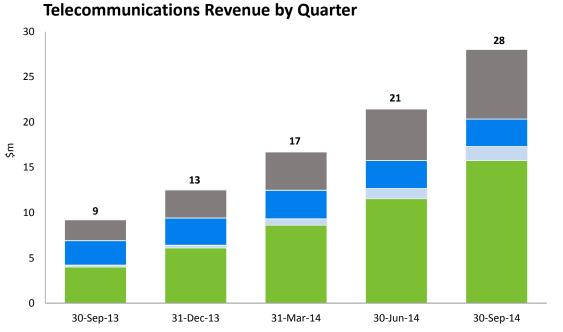
**Quarterly Results** 

National Broadband Network

\$m	Q1 FY14 30-Sep-13	Q1 FY15 30-Sep-14	Change % vs Q1 FY14
Total Revenue	9	29	211%
Operating Expenses	(240)	(281)	17%
EBITDA	(230)	(252)	9%
EBIT	(309)	(377)	22%
Total Assets	7,408	10,302	39%
Contributed Equity	6,478	9,415	45%



### **Telecommunications Revenue**

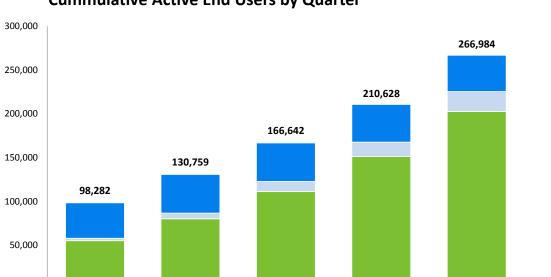


		Quarter	
\$m	30	-Sep-13	30-Sep-14
CVC/NNI		2	7
Satellite AVC		3	3
Wireless AVC		0	2
Fibre AVC		4	16
Total		9	28

NBNCO

Quarterly Results

#### **Active End Users**



31-Mar-14

Cummulative Active End Users by Quarter

31-Dec-13

		As at		
Cummulative End Users	<b>s</b> 30-	-Sep-13	30	-Sep-14
Satellite AVC		40,536		41,642
Wireless AVC		2,788		22,624
Fibre AVC		54,958		202,718
Total		98,282		266,984
ARPU	\$	36	\$	39
-				



#### **Quarterly Results**

30-Jun-14

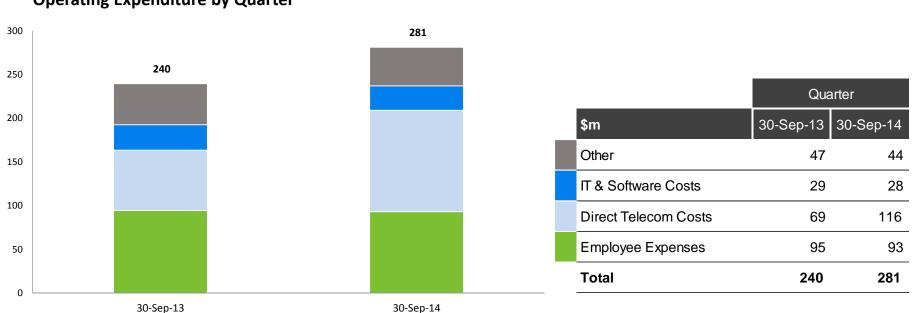
30-Sep-14

End Users

0

30-Sep-13

## **Operating Expenses**



**Operating Expenditure by Quarter** 



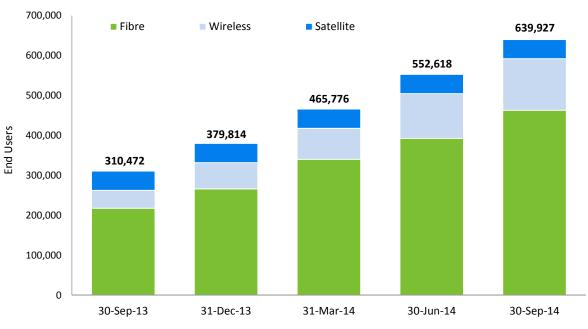
National Broadband

Network

Şm

#### National Broadband Network

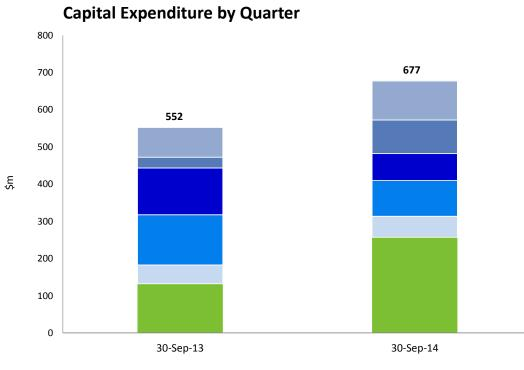
## **Premises Serviceable**



#### Cummulative Premises Serviceable by Quarter



### **Capital Expenditure**

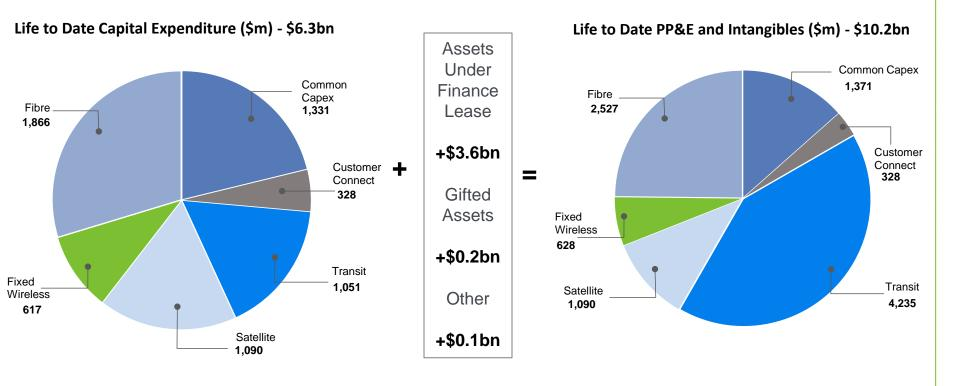


	Quarter		
\$m	30-Sep-13	30-Sep-14	
Common Capex	80	105	
Customer Connect	29	90	
Transit	125	73	
Satellite	135	96	
Fixed Wireless	51	56	
Fibre	132	257	
Total	552	677	



## **Capital Expenditure**

National Broadband Network







9

#### **Disclaimer**

Quarterly and year to date financial statements for the period ended 30 September 2014 consist of the unaudited statement of comprehensive income, balance sheet, statement of cash flows and schedule of commitments for the NBN Co Consolidated Group, comprising NBN Co Limited, NBN Tasmania Limited and NBN Co Spectrum Pty Ltd. While every effort is made to provide accurate and complete information, NBN Co does not warrant that the information in this presentation is free from errors or omissions or is suitable for its intended use. Subject to any terms implied by law which cannot be excluded, NBN Co accepts no responsibility for any loss, damage, cost or expense (whether direct or indirect) incurred by you as a result of any error, omission or misrepresentation in this presentation. All information in this presentation is subject to change without notice.

This presentation may contain forward looking statements that are based on NBN Co's best considered professional assessment of present economic and operating conditions, present Australian Government policy and a number of assumptions regarding future events and actions which, at the date of this presentation, are expected to take place. Such forward looking statements are not guarantees of future performance and involve known and unknown risks, uncertainties, assumptions and other important factors, many of which are beyond NBN Co's control.

While such forward looking statements are based on NBN Co's best considered professional assessment, NBN Co's officers do not give any assurance to any third party that the results, performance or achievements expressed or implied by such forward looking statements will actually occur and such statements should not be relied on or considered to be a representation of what will happen by any third party.

Other than as required by NBN Co's reporting obligations to the Commonwealth, NBN Co and its officers have no obligation to update these forward looking statements based on circumstances, developments or events occurring after the date of this presentation.



10

# **Bringing broadband to life**